Slido for Webex Meetings

Overview and manual

Contents

01 <u>About Slido</u>

02 Before the meeting (prepare Slido)

03 During the Webex meeting

04 Slido for PowerPoint

05 Additional resources

01 About Slido

Our mission

We exist to help people get the most out of joining a meeting or event

by enabling a true dialogue between the speaker and the audience.

Versatile features



Questions

Crowdsource the best questions from your audience

$\mathbf{\Phi}$

Quizzes

Make learning fun with live quizzes

\sim

Analytics

Capture and analyze valuable insights from your events or meetings

ill.

Live Polls

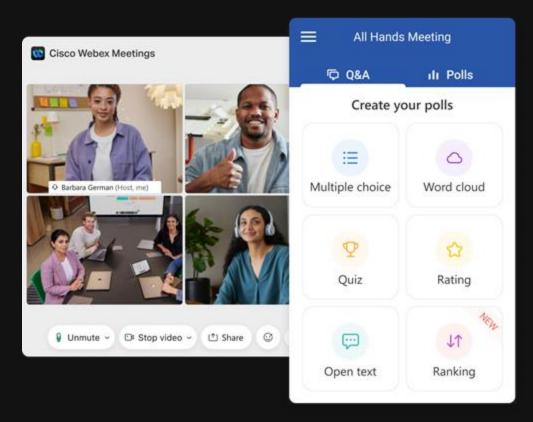
Engage your audience with live polls

	<u> </u>	
⊢		
<u> </u>		1

Surveys

Capture feedback from your participants

Poll types



02 **Before the meeting**

How to create polls & set up Q&A in slido.com



Slido as standalone

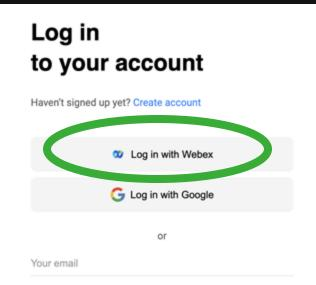
- Slido will remain as a standalone solution
- Slido works alongside most video conferencing platforms, live streaming tools and presentation softwares

=	My S	urvey	÷
r	₽ Q&A	ılı Polls	
	nt do you thi new strateg		
0	I have strong	g doubts	
۲	It makes ser	ise	
0	I can't decid	e	
0	What strates	jy?	
	sli	do	

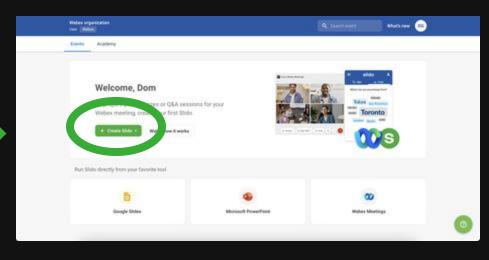
Before the Meeting:

1. Go to slido.com and choose "Log in with Webex"

(You will be automatically authorized with your Webex credentials)



2. Click "Create Slido" to start



Before the meeting

Before the Meeting:

- 3. Schedule your Slido and set up your polls and Q&A
 - (You can prepare this anytime before the meeting)

Schedule Slido	
Event name	
Start date	
June 24, 2021	
Advanced settings 🗸	
	Cancel Schedule Slido

4. Change the Event Dates and Event Code (#) in Advanced Settings if required

Event name All Hands	
Start date	End date
October 18, 2021	October 21, 2021
Event code	
Event code # ChangeYourEventCode	~
	~
# ChangeYourEventCode	
ChangeYourEventCode nvite collaborators	

Before the meeting

How to set up your polls:

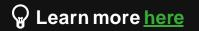
In the Live Polls tab:

1. Select a poll type

2. Type in your poll question (and options)

3. Hit save

	to for Weber 17 Ort 2021 Weber			#5522#2 Personie prožet	Share • 🔃 Present •	••	C Pain (manual)	Apallogation .			• D m		0
Uve polle	Audience QEA	Analytics			0	Settings	Live pulls Autorice G&A Analytics	IB Matple Choice +	·	8		0 5	-
Lini				Line .			(for	Which of those projects will have the bigget				I" Al test	m a
	c	create your polls					Q Average put Volve 2 = How energical are pro being the alternate	Impact on our oustomers?		vis afternoon?		00	٥
		gage your autient polla, surveys or o			What is your favorite sales? # 4		+ Constant	Pionepage redesign User management		over 60			
	۲	6	2	sid				Ourges in prong Add system					
	Multiple choice	Word cloud	Quiz	Join Sideo Breest				Mark context answer Limit number of options to select		5 05 0	75. 05	05. 0	
	Rating	Open text	₹ ₄ Ranking					Courte a survey	> Launch	a 05 0	7 8		10
	C] Creat	e survey Q, Te	mplates							-	Polis (rear		

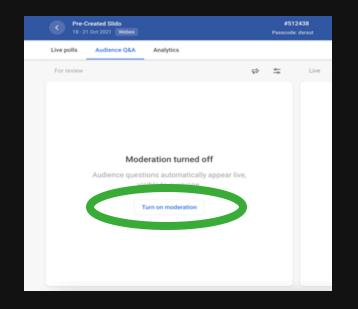


Before the meeting

How to set up your Q&A:


In the Audience Q&A tab:

1. Turn on Moderation



2. Review incoming questions (optional) You can Approve or Dismiss any questions from here

C Alberts (America)				inah Inas finistes		10 Pres	e (*	N	
Live polits Audience OSA Analytics							٥	Settings	
For moine		57	5	Die Archive		Q	۲	Ŧ	
▲ Accommunate ⇒ 11 Mag, 12 41am When will the new launch be released?	*	1	×	James # 0 0 11 Mag 12 2 fam What new features will be implemented this qu	arter?				
				Anonymous = 0 - 11 May (2.3%em) What is the roadmap for Q27					
				Anonymous a II -> 11 May, 12 ifflam Could you elaborate on our progress during Of					



Before

the

meeting

Share access for help

#000088 Friday Meeting AC Share -15-17 Oct 2021 Weben Passoode: 1marco Share link with participants Audience Q&A Analytics O Settings Live polts Q Templates Create poll Live = All results 55 Download QR code Word cloud poll 0 Votes 7 W Where are you joining from? 11 Invite collaborators Multiple choice 12 Votes 2 P What would you like to focus on during our meeting?

Before the meeting

Collaborators can create/edit polls, manage polls and Q&A, but only the owner of the Slido can see and change the settings

Event settings

General

Privacy

Features

Customization

Integrations

Slido Labs BETA

My plan

(i) Basic information • #000088

Change your event name, event code, language and other basic settings for your event.

Share access

Invite others to help you with managing this event. Learn more

Email

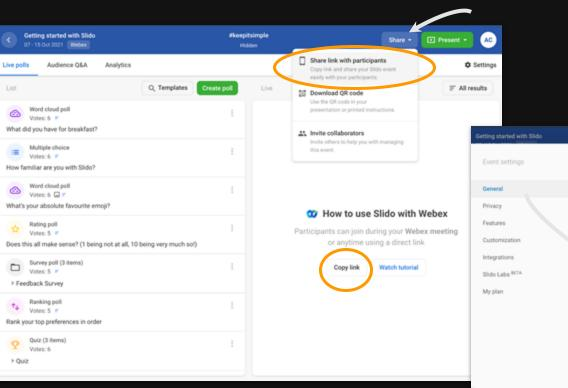
.

-

Invite

 \sim

~



Send people to Slido beforehand

Before the meeting

Slido		Reepitsimple		Share •	Present •
	O	Basic information		^	Q X
		Event name Getting started with Slide	>		
		October 7, 2021	End date October 15, 2021		
		Event-code # keepitsimple	\sim		
		Event link https://app.slk.do/event/l	käskeomt D		
		✓ SHOW ADDITIONAL SET	TTINGS		
	±	Share access Invite others to help you	with managing this event.	ř	
	Ō	Multiple rooms - Sin	gle room	~	
		Manage Audience Q&A a	nd Live polls separately in multiple rooms i	11	

the same time.

03 During the Webex meeting

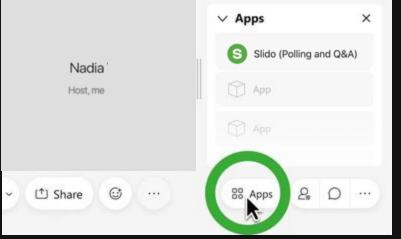
• Add pre-created Slido to Webex

- Host view
- Attendee view

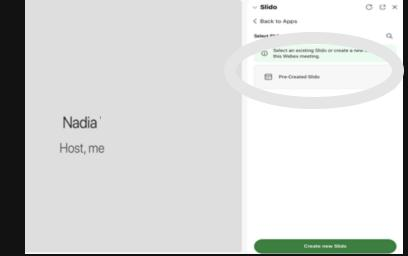


Activate Slido:

- 1. Schedule and launch a Webex meeting
- 2. Open "Apps" and select Slido (You will be automatically authorized with your Webex credentials)



3. Choose your "Pre-Created" Slido **session** (Select your event from the list)

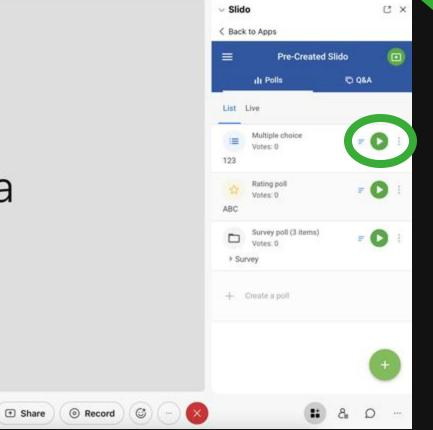


At the start of the meeting

Activate Slido:

Activate your Poll by clicking on the 4. **Green button**

(Only 1 Poll can be active at a time)



a

During the meeting

During the meeting

Host view

- Please note: Only the meeting host can run Slido in Webex meetings
- The host view of Slido is only available to the host
- Participants will see the attendee view
- Guest collaborators can help manage the polls/Q&A through slido.com

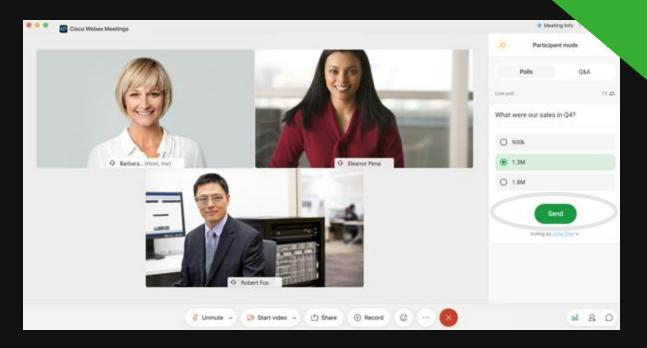


During the meeting

Attendee experience

Once the host added Slido to the Webex meeting, the audience will automatically see it right next to the video call.

Note: If the Q&A is disabled, attendees will only see the Slido sidebar during an active poll.



Alternative ways for attendees to join Slido

If attendees are not joining directly through Webex (e.g. during in-person or hybrid meetings), there are three other ways how they can join Slido:

- At **slido.com** with an **event code** <u>learn more</u>
- By scanning the **QR code**
- Via **direct link** <u>learn more</u>



04 Slido for PowerPoint



Download it here for free:

www.slido.com/powerpoint-polling



Insert live polls, quizzes or Q&A directly into your PowerPoint presentation with our free Slido integration.

Download for Windows

v0.21.0.2123 | 143.06 MB

Helpful tips:

→ Access & add Slido

Download and install PowerPoint addin

→ Connect the same Slido event

→ Add polls & Q&A slides

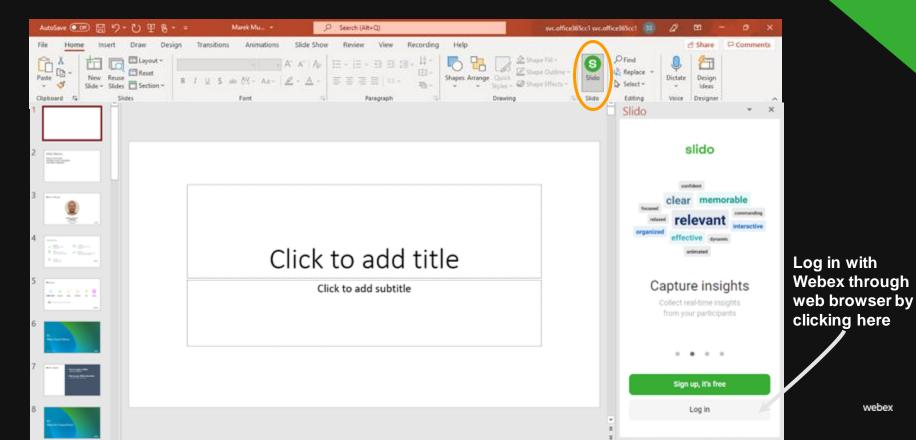
Directly into your PowerPoint slide deck

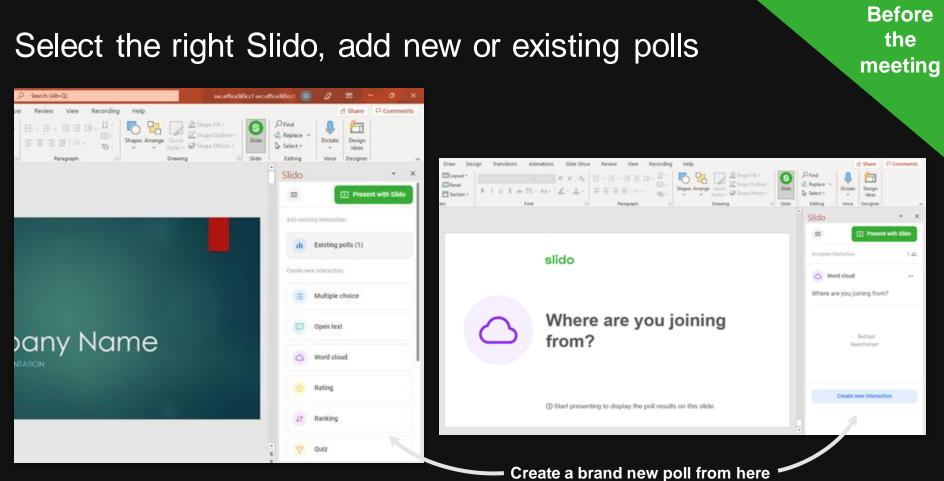
→ Only available for Windows 10 and above Not available for Mac

Before the <u>m</u>eeting

webex

When using PowerPoint, connect the Slido integration





05 Additional resources

Additional resources

Customer Stories

Get inspired by the stories of our clients on how they gave their audience a voice.



Discover how other companies and conference organizers use Slido to make their meetings and events more interactive.

<u>Videos</u>

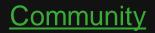
Discover how to use Slido to make your events more interactive.

<u>Academy</u>

Become a Slido hero in 11 minutes looking at our short instructional videos.

<u>Documents</u>

Get ready for your internal meeting or a conference with our useful documents available for download.



Learn more about Slido and find answers to your questions.

Thank You

www.slido.com

blog.slido.com

